


Intesco Research Group

WAFERS AND RUSSIAN MARKET OF WAFERS – 2012



MOSCOW 2012

CONTENTS

CONTENTS	3
RESEARCH METHODOLODY	7
EXTRACTS FROM RESEARCH	9
LIST OF SCHEDULES, DIAGRAMS, TABLS AND SCHEMES	11
ABOUT INTESCO RESEARCH GROUP	15

CONTENTS

RESEARCH METHODOLOGY

LIST OF SCHEDULES, DIAGRAMS, TABLES AND SCHEMES

1. GENERAL ECONOMIC SITUATION OF RUSSIA

- 1.1. Population of Russia
 - Number of population
 - The largest cities

Social standards of living dynamics

Economic activity

1.2. Economic situation

Dynamics of economic development

Stability of the state budget

1.3. Situation of RF in the world

Share of RF in the world population

2. SUBJECT OF RESEARCH

- 2.1. Characteristics of wafers
- 2.2. Methods of wafers classification

Classification of wafers by ARCP

Classification of wafers by ARCPEA

Classification of wafers by FEA CN

3. VOLUME OF THE RUSSIAN WAFERS MARKET

- 3.1. Volume dynamics of the Russian wafers market
- 3.2. Import content on the Russian wafers market
- 3.3. Dynamics of import content on the Russian wafers market

3.4. Segment of wafers on the Russian flour confectionery goods market

4. TRENDS ON THE RUSSIAN FLOUR CONFECTIONERY GOODS MARKET

5. THE LARGEST OLAYERS ON THE RUSSIAN WAFERS MARKET

5.1. KDV Group

Reference information Range of wafer products and brands

- 5.2. «Sladonezh» JSC
 - Reference information

Range of wafer products and brands

5.3. «Volzhskiy pekar» JSC

Reference information

Range of wafer products and brands

5.4. «Bryankonfi» JSC

Reference information

Range of wafer products and brands

5.5. «Konditerskaya fabrika «1 May» LLC

Reference information

Range of wafer products and brands

6. WAFERS PRODUCTION IN RUSSIA

- 6.1. Volume dynamics of the Russian wafers production by years
- 6.2. Share of wafers in the structure of the Russian flour confectionery goods production
- 6.3. Production volumes of wafers in federal districts of RF
- 6.4. Structure of wafers production by federal districts of RF
- 6.5. Production volumes of wafers in regions of RF
- 6.6. Regional structure of the Russian wafers production

7. THE LARGEST RUSSIAN PRODUCERS OF WAFERS

- 7.1. Production volumes of the largest Russian enterprises
- 7.2. Production structure by the largest Russian enterprises

Wafer cakes

Wafer pipes

Wafer candies, bars

Soft wafers(viennese, belgian)

8. ANALYSIS OF THE RUSSIAN WAFERS IMPORT

- 8.1. Dynamics of wafers import by years
- 8.2. Import volumes of wafers by supplying countries
- 8.3. Structure of wafers import by supplying countries

9. ANALYSIS OF THE RUSSIAN WAFERS EXPORT

- 9.1. Dynamics of wafers export by years
- 9.2. Export volumes of wafers by countries of destination
- 9.3. Structure of wafers export by countries of destination

10. PRODUCER PRICES FOR WAFERS IN RUSSIA

- 10.1. Dynamics of producer prices for wafers by years
- 10.2. Dynamics of the average producer prices for wafers by months

11. PROFILES OF THE LARGEST ENTERPRISES PRODUCING WAFERS

11.1. «KDV YASHKINO» LLC

- Reference information
- Types of activity
- **Production volumes**
- Balance sheet
- Profit and loss statement
- Cash flow statement
- Financials
- 11.2. «SLADONEZH» JSC
 - Reference information
 - Types of activity
 - Production volumes
 - Balance sheet
 - Profit and loss statement
 - Cash flow statement
 - Financials

11.3. «KONDITERSKAYA FABRIKA «SARATOVSKAYA» JSC

- Reference information
- Types of activity
- Production volumes
- Balance sheet
- Profit and loss statement
- Cash flow statement
- Financials

11.4. «KDV KEMEROVO» JSC

Reference information

- Types of activity
- Balance sheet
- Profit and loss statement
- Cash flow statement
- Financials

11.5. «DIROL CADBERRY» FL LLC»

- Reference information
- Types of activity
- Production volumes

11.6. «KONDITERSKAYA FABRIKA «1 MAY» LLC

Reference information Types of activity Production volumes Balance sheet Profit and loss statement Cash flow statement Financials

12. FORECAST OF THE RUSSIAN WAFERS MARKET DEVELOPMENT FOR 2011-2015 ABOUT INTESCO RESEARCH GROUP

RESEARCH METHODOLODY

Subject of research:

MARKET OF WAFERS

Goal of research:

EVALUATION OF THE RUSSIAN MARKET AND FORECAST OF ITS DEVELOPMENT FOR 2012-2015

Regions of research: RUSSIA REGIONS OF RF

Main blocks of research:

VOLUME OF THE RUSSIAN WAFERS MARKET TRENDS ON THE RUSSIAN WAFERS MARKET WAFERS PRODUCTION IN RUSSIA THE LARGEST RUSSIAN WAFERS PRODUCERS ANALYSIS OF THE RUSSIAN WAFERS IMPORT ANALYSIS OF THE RUSSIAN WAFERS EXPORT PRODUCER PRICES FOR WAFERS IN RUSSIA FORECAST OF THE RUSSIAN WAFERS MARKET DEVELOPMENT FOR 2012-

2015

The largest companies with profiles: «KDV YASHKINO» LLC «SLADONEZH» JSC «KONDITERSKAYA FABRIKA «SARATOVSKAYA» JSC «KDV KEMEROVO» JSC «DIROL CADBERRY» FL LLC» «AKULCHEV» LLC «KONDITERSKAYA FABRIKA «1 MAY» LLC

Production volumes, financial activities data, balance sheets, profit and loss statements, cash-flow statements, the subsidiaries and other data about these main companies were presented.

Information sources used:

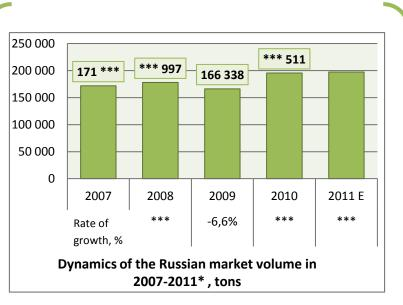
Federal State Statistics Service

- Ministry of Economic development of RF
- Federal Customs Service
- Federal Tax Service
- Field expert evaluations
- Reports on retailing
- Materials of the field's main players
- Field print and electronic publications

The research contains 26 schedules, 14 diagrams and 54 tables.

EXTRACTS FROM RESEARCH

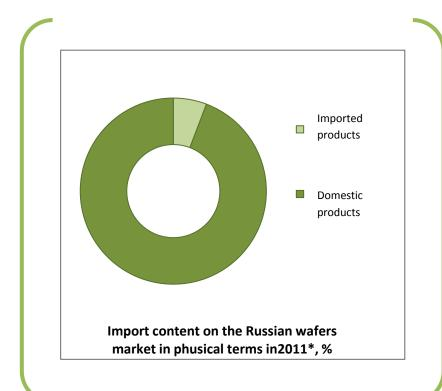
CHAPTER 3



VOLUME OF THE RUSSIAN WAFERS MARKET

2009 In due to the economic crisis and the decrease of purchasing power of the population the volume of the wafers market amounted to 166 338 tons that was 6,6% or 11 659 tons less than in 2008. In 2010 due to the growth of domestic production the market showed the positive dynamics of growth by **%.

According to Intesco Research Group analysts, in 2011 this trend continued, and the market increased by **% to*** ths tons.



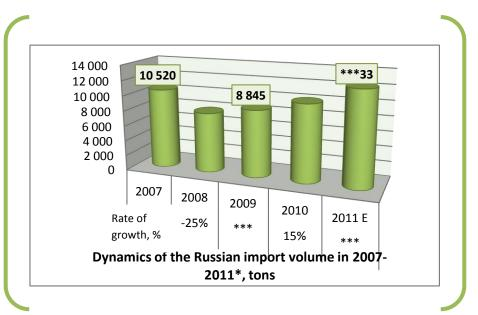
According to Intesco Research Group, in 2011 import content on the wafers market amounted to 5,8%. The most part is imported from Ukraine, about one fifth of wafers are supplied by Poland producers.

CHAPTER10

ANALYSIS OF THE RUSSIAN FLOUR CONFECTIONERY GOODS IMPORT

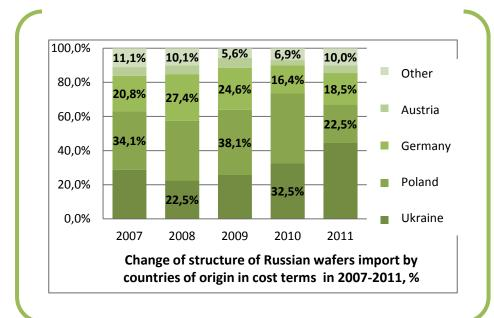
Import volumes of wafers decreased rapidly in 2008 and in the following year showed a positive

dynamics. In 2009 8,8 ths wafers tons of were imported on the territory of Russia. Rate of growth for the year amounted to about **%. In 2010 this parameter reached 15%, import of wafers amounted to *** ths tons. 2011 In the positive dynamics kept with the increased rate of growth to **%. *** 12,4 ths tons of



wafers were imported on the territory of Russia.

In 2011, according to preliminary estimates, the share of Ukraine in import structure amounted to **%.



At the same time in physical terms Ukrainian products made more than half of supplies, that shows relatively low price for wafers from this country.

LIST OF SCHEDULES, DIAGRAMS, TABLS AND SCHEMES

RESEARCH METHODOLOGY

LIST OF SCHEDULES, DIAGRAMS, TABLES AND SCHEMES

1. GENERAL ECONOMIC SITUATION OF RUSSIA

Schedule 1. Dynamics of resident population number of Russia in 2000, 2005, 2010 and forecast for 2015 and 2020, ths people

Table 1. Number of population of the largest Russian cities according to all-Russian census of 2010, ths people

Schedule 2. Dynamics of actual household disposable income in Russia in 2000-2010, %

Schedule 3. Forecast of the ratio of demographic load dynamics in 2011-2031

Schedule 4. Dynamics of number of employed and unemployed people in RF in 2006-2010, ths people

Schedule 5. Dynamics of share of the unemployed in economically active population by FD of RF in 2006-2010, %

Schedule 6. Dynamics of GDP of RF in prices of 2008 in2001-2011, billion rubles

Schedule 7. Investments into the fixed capital of RF in 2001-2010

Schedule 8. Surplus/deficit of consolidated budget of RF in 2006-2010, %

Schedule 9. Dynamics of total external debt of RF 2001-2010

Schedule 10. Dynamics of total external debt structure of RF by the main sectors in 2001-2010, %

Schedule 11. Consumer prices index in RF in 2001-2010, %

Schedule 12. Share of RF in the population of the world in 2000-2010 and forecast until 2100

Schedule 13. Share of RF in the world GDP in 2000-2010 and forecast for 2011-2016, %

2. SUBJECT OF RESEARCH

3. VOLUME OF THE RUSSIAN WAFERS MARKET

Schedule 14. Dynamics of the Russian wafers market volume in 2007-2011*, tons

Diagram 1. Import content on the Russian wafers market in physical terms in 2011*, %

Diagram 2. Dynamics of import content on the wafers market in physical terms in 2007-2011*, %

Diagram 3. Share of wafers segment in the structure of the Russian market of flour confectionery goods in physical terms in 2011*, %

Diagram 4. Change of the wafers segment share in the structure of the Russian market of flour confectionery goods in 2007-2011*, %

4. TRENDS ON THE RUSSIAN FLOUR CONFECTIONERY GOODS MARKET

5. THE LARGEST PLAYERS ON THE RUSSIAN WAFERS MARKET

6. WAFERS PRODUCTION IN RUSSIA

Schedule 15. Dynamics of the Russian wafers production volume in 2007-2011*, tons

Diagram 5. Structure of the Russian flour confectionery goods production by types in physical terms in 2010-2011, %

Table 2. Dynamics of wafers production in the largest federal districts of RF in 2007-2010, tons

Schedule 16. Dynamics of wafers production in the largest federal districts of RF in 2007-2010, tons

Diagram 6. Structure of the Russian wafers production by federal districts in 2010, %

Diagram 7. Change of structure of the Russian wafers production by federal districts in 2007-2010,

%

Table 3. Volumes of wafers production in regions of RF in 2007-2010, tons

Schedule 17. Dynamics of wafers production in the main regions of RF in 2007-2010, tons

Diagram 8. Regional structure of the Russian wafers production in 2010, %

Diagram 9. Change of regional structure of the Russian wafers production in 2007-2010, %

7. THE LARGEST RUSSIAN PRODUCERS OF WAFERS

Table 4. Volumes of wafers production by the largest Russian producers in 2006-2009, tons Schedule 18. Dynamics of wafers production volumes on the largest enterprises of RF in 2006-2009, tons

Diagram 10. Shares of the largest enterprises in the structure of all-Russian wafers production in 2009, %

Table 5. Russian producers of wafer cakes

Table 6. Russian producers of wafer pipes

Table 7. Russian producers of wafer candies in chocolate glaze, wafer bars

Table 8. Russian producers of soft wafers

Table 9. Russian producers of syrupy wafers

8. ANALYSIS OF THE RUSSIAN WAFERS IMPORT

Schedule 19. Dynamics of Russian wafers import in 2007-2011*, tons

Schedule 20. Dynamics of Russian wafers import in 2007-2011*, ths dollars

Table 10. Volumes of Russian wafers import by supplying countries in 2007-2011, tons

Table 11. Volumes of Russian wafers import by supplying countries in 2007-2010, ths dollars

Diagram 11. Change of structure of the Russian wafers import by countries of origin in physical terms in 2007-2011*, %

Diagram 12. Change of structure of the Russian wafers import by countries of origin in cost terms in 2007-2011*, %

9. ANALYSIS OF THE RUSSIAN WAFERS EXPORT

Schedule 21. Dynamics of Russian wafers export in 2007-2011*, tons

Schedule 22. Dynamics of Russian wafers export in 2007-2011*, ths dollars

Table 12. Volumes of Russian wafers export by countries of destination in 2007-2011, tons

Table 13. Volumes of Russian wafers export by countries of destination in 2007-2011*, ths dollars

Diagram 13. Structure of the Russian wafers export by countries of destination in physical terms in 2011*, %

Diagram 14. Structure of the Russian wafers export by countries of destination in cost terms in 2011*, %

10. PRODUCER PRICES FOR WAFERS IN RUSSIA

Schedule 23. Dynamics of the average producer prices for wafers and wafers in RF in 2007-2011, rub/ton

Schedule 24. Dynamics of the average producer prices for wafers in RF by months in 2007-2011, rub/ton

Table 14. The average producer prices for wafers in RF by months in 2007-2011, rub/ton

11. PROFILES OF THE LARGEST ENTERPRISES PRODUCING WAFERS

Table 15. Number of personnel of «KDV Yashkino» LLC, people

Table 16. Shareholders/founders of «KDV Yashkino» LLC

Table 17. Subsidiaries of «KDV Yashkino» LLC

Table 18. Production volumes of «KDV Yashkino» LLC

Table 19. Balance sheet of «KDV Yashkino» LLC, ths rubles

Table 20. Profit and loss statement of «KDV Yashkino» LLC, ths rubles

Table 21. Cash flow statement of «KDV Yashkino» LLC, ths rubles

Table 22. Financials of «KDV Yashkino» LLC

Table 23. Number of personnel of «Sladonezh» JSC, people

Table 24. Shareholders/founders of «Sladonezh» JSC

Table 25. Subsidiaries of «Sladonezh» JSC

Table 26. Production volumes of «Sladonezh» JSC

Table 27. Balance sheet of «Sladonezh» JSC, ths rubles

Table 28. Profit and loss statement of «Sladonezh» JSC, ths rubles

Table 29. Cash flow statement of «Sladonezh» JSC, ths rubles

Table 30. Financials of «Sladonezh» JSC

Table 31. Number of personnel of «Konsar» JSC, people

Table 32. Shareholders/founders» of Konsar» JSC

Table 33. Subsidiaries of «Konsar» JSC

Table 34. Production volumes of «Konsar» JSC

Table 35. Balance sheet of «Konsar» JSC, ths rubles

Table 36. Profit and loss statement of «Konsar» JSC, ths rubles

Table 37. Cash flow statement of «Konsar» JSC, ths rubles

Table 38. Financials of «Konsar» JSC

Table 39. Shareholders/founders of «KDV Kemerovo» JSC

Table 40. Balance sheet of «KDV Kemerovo» JSC, ths rubles

Table 41. Profit and loss statement of «KDV Kemerovo» JSC, ths rubles

Table 42. Cash flow statement of «KDV Kemerovo» JSC, ths rubles

Table 43. Financials of «KDV Kemerovo» JSC

Table 44. Number of personnel of «Dirol Cadberry» FL LLC», people

Table 45. Shareholders/founders of «Dirol Cadberry» FL LLC»

Table 46. Subsidiaries of «Dirol Cadberry» FL LLC»

Table 47. Production volumes of «Dirol Cadberry» FL LLC»

Table 48. Number of personnel of «Konditerskaya fabrika «1 May» LLC, people

Table 49. Shareholders/founders of «Konditerskaya fabrika «1 May» LLC

Table 50. Production volumes of «Konditerskaya fabrika «1 May» LLC

Table 51. Balance sheet of «Konditerskaya fabrika «1 May» LLC, ths rubles

Table 52. Profit and loss statement of «Konditerskaya fabrika «1 May» LLC, ths rubles

Table 53. Cash flow statement of «Konditerskaya fabrika «1 May» LLC, ths rubles

Table 54. Financials of «Konditerskaya fabrika «1 May» LLC

12. FORECAST OF THE RUSSIAN WAFERS MARKET DEVELOPMENT FOR 2011-2015

Schedule 25. Dynamics of the Russian wafers market volume in 2010-2011 and forecast for 2012-2015*, tons

Schedule 26. Dynamics of import content on the wafers market in physical terms in 2010-2015*, % **ABOUT INTESCO RESEARCH GROUP**

ABOUT INTESCO RESEARCH GROUP

INTESCO RESEARCH GROUP is the analytical agency, specializing in development of high-quality business plans, feasibility studies and marketing researches on federal and regional levels. We provide our clients with up-to-date and accurate information, professional recommendations for conducting business.

All works of **INTESCO RESEARCH GROUP** are based on the proven investigation methods. When conducting marketing researches and developing the business plans the agency applies the worldwide accepted methods of investments efficiency evaluation and they are based on the Russian and international quality standards.

Analysts of **INTESCO RESEARCH GROUP** are the graduates of the leading Moscow institutions of higher education (Moscow State University, Moscow Institute of Physics and Technology, Russian academy of economics named after Plekhanov, Higher School of Economics, State University of Economics and Finance) and have deep knowledge in marketing, methods of marketing research arrangement, investment projects efficiency evaluation, preparing the analytical reports and business-forecasting.

Professional approach and service, high-quality specialists, deep knowledge of various markets, broad design experience and constant improvement allow the **INTESCO RESEARCH GROUP** to provide the high-quality service to all the clients.

Information from our reports is published in the largest Russian newspapers and magazines: "Vedomosti", "Kommersant-Dengi", "Rossiyskaya gazeta", "Forbes", "Russian Food Market", "FoodService", "MAXIM", "Partner: myasopererabotka", "Moe delo. Magazin", "Odnako", "Khlebopekarnoe proizvodstvo", "Producty i Pribyl", "Konditerskaya sfera/khlebopechenie", "Tsenovik", "RBK daily", "Unipack.Ru", etc.

OUR CLIENTS



PURPOSE OF OUR COMPANY IS TO ENSURE THE SUCCESSFUL

IMPLEMENTATION OF BUSINESS PROJECTS OF OUR CLIENTS