


# WORLD MARKET OF TURKEY MEAT. RUSSIAN MARKET OF TURKEY MEAT – 2012





# **CONTENTS**

DESCRIPTION OF CONTENT	3
RESERCH METHODOLOGY	7
EXTRACTS FROM THE RESEARCH	
LIST OF SCHEDULES, DIAGRAMS AND TABLES	13
ABOUT NTESCO RESEARCH GROUP	18

# **DESCRIPTION OF CONTENT**

# RESEARCH METHODOLOGY LIST OF SCHEDULES, DIAGRAMS AND TABLES

#### 1. GENERAL ECONOMIC SITUATION IN RUSSIA

#### 1.1. Population of Russia

Dynamics of population

The largest cities

Social standards of living

Economic activity

#### 1.2. Economic situaion

Dynamics of economic development

Stability of the satae budget

#### 1.3. Position of Russia in the world

Share of RF in the world population

#### 2. SUBJECT OF RESEARCH

- 2.1. Definition of turkey
- 2.2. Technology of turkey breeding
- 2.3. Classification of turkeys
- 2.4. Classification of turkey meat

#### 3. WORLD MARKET OF TURKEY

- 3.1. Turkey stock by the countries worldwide
- 3.2. Balance of demand and supply on the world market of turkey meat
- 3.3. Production of turkey meat in weight equivalent
- 3.4. Import turkey meat
- 3.5. Export of turkey meat
- 3.6. Consumption of turkey meat

#### 4. RUSSIAN MARKET OF TURKEY

- 4.1. Turkey stock in Russia
- 4.2. Balance of demand and supply on the Russian market of turkey meat
- 4.3. Consumption of turkey meat in Russia

- 4.4. Capacity of Russian market of turkey meat
- 5. TRENDS ON THE RUSSIAN MARKET OF TURKEY MEAT
- 6. FACTORS AFFECTING THE MARKET OF TURKEY MEAT
- 7. GOVERNMENT REGULATION OF THE MARKET OF TURKEY MEAT
- 8. PRODUCTION OF TURKEY MEAT IN RUSSIA
  - 8.1. Dynamics of Russian production of turkey meat
  - 8.2. Segmentation of Russian production by the types turkey meat
  - 8.3. Structure of Russian production of turkey meat by the types of farms

#### 9. RUSSIAN LARGEST PRODUCERS OF TURKEY MEAT

9.1. Structure of Russian production of turkey meat by the largest enterprises

«Evrodon»

«Krasnobor»

Agricultural holding «Sibirskaya gubernia»

9.2. Structure of prime cost of production of turkey meat on the largest enterprises

#### 10. CHANNELS OF DISTRIBUTION ON RUSSIAN MARKET OF TURKEY MEAT

#### 11. ANALYSIS OF RUSSIAN IMPORT OF TURKEY MEAT

11.1. Dynamics of import volume by years

Living turkeys

Turkey meat in total

Turkey carcasses

Turkey carcasses

11.2. Structure of import by the type of production

#### 12. PRICES FOR TURKEY MEAT IN RUSSIA

- 12.1. Prices of importing countries for turkey meat on Russian customs
- 12.2. Prices for turkey meat on Russian enterprises
- 13. CONSUMERS' PREFERENCES ON THE MARKET OF MEAT
- 14. PROFILES OF THE LARGEST PRODUCERS
  - 14.1. «Evrodon» LLC

Reference information

Types of activity

Subsidiaries

Production volumes

Balance sheet

Cash-flow statement

**Financials** 

#### 14.2. «Krasnobor» CJSC

Reference information

Types of activity

**Subsidiaries** 

**Production volumes** 

Balance sheet

Cash-flow statement

**Financials** 

#### 14.3. «Sibirskaya gubernia»

Reference information

Types of activity

**Subsidiaries** 

Balance sheet

Cash-flow statement

**Financials** 

#### 14.4. «Bashkiria poultry breeding complex named after M. Gafuri»

Reference information

Types of activity

Subsidiaries

Balance sheet

Cash-flow statement

**Financials** 

# 14.5. «Egorievsk poultry farm» LLC

Reference information

Types of activity

Subsidiaries

Production volumes

Balance sheet

Cash-flow statement

Financials

# 15. FORECAST OF MARKET DEVELOPMENT FOR 2012-2015

Investment projects

# ABOUT INTESCO RESEARCH GROUP

# RESERCH METHODOLOGY

#### Subject of research:

RUSSIAN AND WORLD MARKET OF TURKEY MEAT

#### Goal of research:

EVALUATION OF MARKET CONDITIONS AND FORECAST OF ITS DEVELOPMENT FOR 2012-2014

#### **Regions of research:**

**RUSSIA** 

**REGIONS OF RF** 

WORLD

#### **Basic units of research:**

WORLD MARKET OF TURKEY

RUSSIAN MARKET OF TURKEY

TRENDS ON RUSSIAN MARKET OF TURKEY

FACTORS AFFECTING MARKET OF TURKEY

GOVERNMENT REGULATION OF TURKEY MEAT MARKET

PRODUCTION OF TURKEY MEAT IN RUSSIA

RUSSIAN LARGEST PRODUCERS OF TURKEY MEAT

CHANNELS OF DISTRIBUTION ON RUSSIAN MARKET OF TURKEY MEAT

ANALYSIS OF RUSSIAN IMPORT OF TURKEY MEAT

PRICES FOR TURKEY MEAT IN RUSSIA

CONSUMERS' PREFERENCES ON THE MARKET OF MEAT

PROFILES OF THE LARGEST PRODUCERS

FORECAST OF MARKET DEVELOPMENT FOR 2012-2015

# Russian largest enterprises profiled:

"EVRODON" LLC

«KRASNOBOR» CJSC

"SIBIRSKAYA GUBERNIA"

"BASHKIRIA POULTRY BREEDING COMPLEX NAMED AFTER M. GAFURI"

LLC

#### «EGORIEVSK POULTRY PLANT», LLC

The largest enterprises are presented by production volume, financials, sheet balances, profit and loss statements, cash-flow statements, subsidiaries and other information.

#### **Information sources used:**

Federal State Statistics Service

Ministry of Economic Development of RF

Federal Custom Service

+Federal Tax Service

Evaluation of Experts of the Branch

Retail sales statements

Data of the main players of the branch

Printed and electronic publications of the branch

The research contains 41 Schedules, 22 Diagrams, 23 Tables.

www.i-plan.ru

# EXTRACTS FROM THE RESEARCH

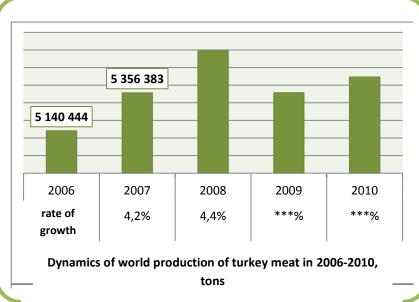
#### CHAPTER 3

#### WORLD MARKET OF TURKEY

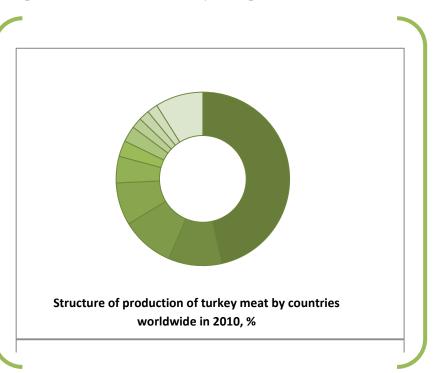
Within the period of 2006 - 2010 production of turkey meat reached its maximum in 2008 when it was equal to \*\*\* mln. tons. In 2009 this rate reduced by \*\*\*% or \*\*\* ths. tons, but in 2010 it increased by \*\*\*% to \*\*\* mln. tons.

By production of turkey meat the absolute leader is \*\*\*, whwre in 2010 \*\*\* mln. tons were produced. It was followed with almost fivefold gap by \*\*\*, where \*\*\* ths. tons were produced. The third position was occupied by \*\*\* with the production of \*\*\* ths. tons.

In 2010 production of turkey meat was highly concentrated: ten countries produced \*\*\*% of the total



output. \*\*\*% of the world turkey meat production was concentrated in \*\*\*. The shares of \*\*\* and \*\*\*



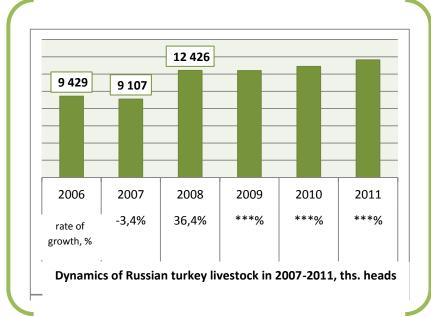
were equal to \*\*\*% each. The shares of other countries amounted to \*\*\*% and less.

# CHAPTER 4

#### RUSSIAN MARKET OF TURKEY

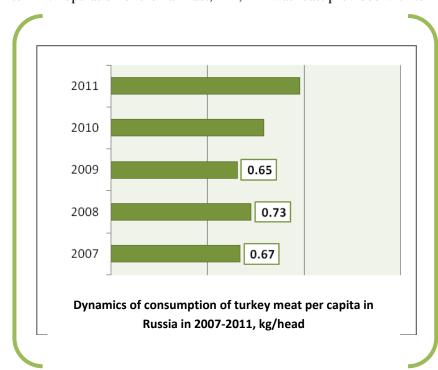
According to the estimation of Intesco Research Group in 2011 turkey stock grew by \*\*\*% and reached \*\*\* mln. heads. Heretofore a significant growth of livestock was noticed in 2008 – by 36% or 3,3 mln. heads.

In the structure of poultry livestock the share of turkeys still remains modest: In 2011 it was equal to about \*\*\*%.



In 2011 consumption of

turkey amounted to \*\*\* kg per capita. Compared with the previous year growth of consumption was due to \*\*\*. Population of the Far East, \*\*\*, \*\*\* was least provided with turkey meat.



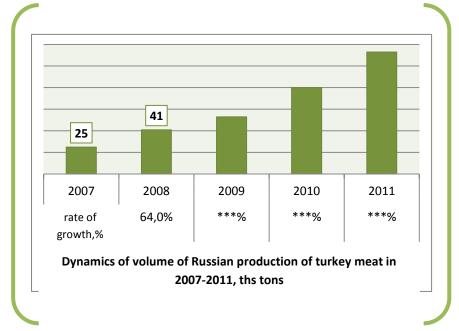
In 2011 \*\*\* ths. tons of turkey were available on Russian market. With a potential level of consumption of \*\*\* kg per capita potential capacity of Russian market was equal to \*\*\* ths. tons, while deficit - \*\*\* ths. tons.

#### CHAPTER 8

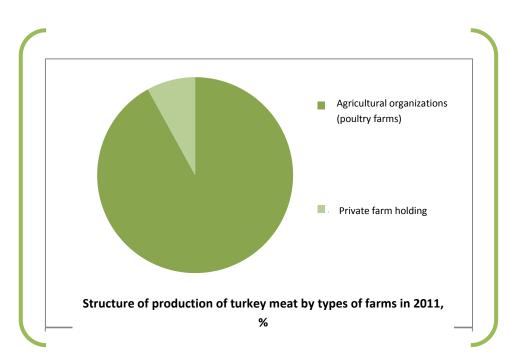
# PRODUCTION OF TURKEY MEAT IN RUSSIA

In 2011 production of turkey in Russia continued growing and reached the level of \*\*\* ths. tons. Since 2007 the production volume increased more than four times.

Usually, according to the world practice, turkeys are bred on family farms with a small number of head, while production



process is divided between different companies. In Russia large agricultural enterprises provide the major part of production, dealing with incubation, farming and killing.



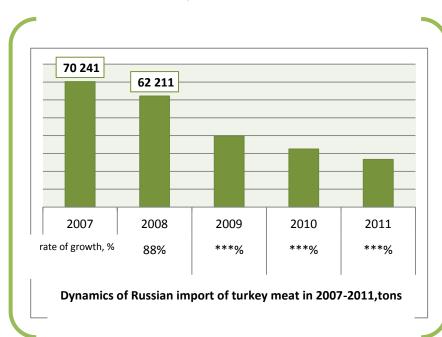
In 2011 the major part of meat was produced by poultry factories, and the share of production by the private sector made up only about \*\*\*%.

# CHAPTER 11

# ANALYSIS OF RUSSIAN IMPORT OF TURKEY MEAT

From 2008 till 2011 import of turkey meat reduced more than two times. In 2011 Russia imported products amounting to \*\*\* mln. dollars, that is by \*\*\*% less than in 2010. In \*\*\* import reached its maximum equal to \*\*\* mln. dollars.

In physical terms import also continued reducing. In 2011 \*\*\* ths. tons of turkey meat were delivered to Russia, that is by \*\*\*% less the rate of 2010. In total since 2007 export reduced by \*\*\*% or



\*\*\* ths. tons.

In 2011 almost all products imported were constituted by \*\*\*, the share of carcasses was only \*\*\*%.

# LIST OF SCHEDULES, DIAGRAMS AND TABLES

#### RESERCH METHODOLOGY

#### LIST OF SCHEDULES, DIAGRAMS AND TABLES

#### 1. GENERAL ECONOMIC SITUATION IN RUSSIA

Schedule 1. Population of Russia in 2000, 2005, 2010 and forecast for 2015 and 2020, the people.

Table 1. Population of the largest Russian cities by the data of All-Russian census enumeration in 2010, ths. people

Schedule 2. Dynamics of actual household disposable income in Russia and its annual rate of growth in 2000- 2011\*, %

Schedule 3. Forecast of the dynamics of dependency ratio in Russia in 2011-2031

Schedule 4. Dynamics of employed and unemployed people in RF in 2006-2010, the people.

Schedule 5. Dynamics of share of the unemployed people in active population by FD of RF in 2006-2010, %

Schedule 6. Dynamics of GDP of RF in prices of 2008 in 2001-2011, bln. rubles

Schedule 7. Investments into the fixed capital of RF in 2002- 2011

Schedule 8. Surplus/ deficit of consolidated budget of RF in 2006- 2011\*, %

Schedule 9. Dynamics of total external debt of RF and its share in GDP in 2001-2011\*

Schedule 10. Dynamics of structure of total external debt of RF by the main segments in 2001-2010, %

Schedule 11. Consumer prices index in RF 2001- 2011, %

Schedule 12. Share of RF in population of the world in 2000-2010 and forecast until 2100

Schedule 13. Share of RF in world GDP in 2000-2010 and forecast for 2012-2016, %

#### 2. SUBJECT OF RESEARCH:

#### 3. WORLD MARKET OF TURKEY

Schedule 14. Dynamics of livestock of turkey worldwide in total in 2006-2010, ths. heads

Table 2. Livestock of turkey by the countries worldwide in 2010, ths. heads

Schedule 15. The largest countries by livestock of turkey in 2010, ths. heads

Diagram 1. Structure of livestock of turkey by the countries worldwide in 2010,%

Table 3. Balance of demand and supply on the world market of turkey meat in 2005 – 2011\*, ths. tons.

Schedule 16. Dynamics of supply of turkey meat on the world market in  $2006 - 2011^*$ , ths. tons

- Diagram 2. Structure of world supply of turkey meat in 2011\*, %
- Schedule 17. Dynamics of demand for turkey meat on the world market in  $2006 2011^*$ , ths. tons
- Diagram 3. Structure of world demand for turkey meat in 2011\*, %
- Schedule 18. Dynamics of production of turkey meat in the world in 2006 2010, tons
- Schedule 19. The largest countries by production of turkey meat in 2010, tons
- Diagram 4. Structure of production of turkey meat by the countries worldwide in 2010,%
- Schedule 20. Import volumes of turkey meat by the main countries of destination in 2010, ths. tons
- Diagram 5. Structure of world import of turkey meat by countries in physical terms in 2010,%
- Schedule 21. Export volumes of turkey meat in the largest countries in 2010, ths. tons
- Diagram 6. Structure of world export of turkey meat by countries in physical terms in 2010,%
- Schedule 22. Consumption volumes of turkey meat in the largest countries in 2010, ths. tons
- Diagram 7. Structure of world consumption of turkey meat in physical terms by countries in 2010,%

#### 4. RUSSIAN MARKET OF TURKEY

- Schedule 23. Dynamics of livestock of turkey in Russia in 2006-2011, ths. heads
- Diagram 8. Structure of poultry livestock in Russia in 2011, %
- Table 4. Balance of demand and supply on Russian market of turkey meat in 2005 2011\*, ths. tons
- Schedule 24. Dynamics of supply of turkey meat on Russian market in  $2006 2011^*$ , ths.
- Schedule 25. Dynamics of demand for turkey meat on Russian market in  $2006 2011^*$ , ths. tons
- Schedule 26. Dynamics of consumption of turkey meat in Russia per head in 2007-2011, kg/people.
- Diagram 9. Capacity of Russian market of turkey in 2011, ths. tons, %

#### 5. TRENDS ON RUSSIAN MARKET OF TURKEY

- 6. FACTORS AFFECTING MARKET OF TURKEY
- 7. GOVERNMENT REGULATION OF TURKEY MEAT MARKET
- 8. PRODUCTION OF TURKEY MEAT IN RUSSIA
  - Schedule 27. Dynamics of Russian production of turkey meat in 2007-2011\*, ths. tons

Diagram 10. Structure of Russian production of turkey meat by the types of products in 2011\*, %

Diagram 11. Structure of turkey meat production by the type of farms in 2011\*, %

#### 9. RUSSIAN LARGEST PRODUCERS OF TURKEY MEAT

Diagram 12. Structure of production in physical terms by the largest producers in 2011, %

Diagram 13. Structure of prime cost for turkey meat production on the largest Russian enterprises, %

#### 10. CHANNELS OF DISTRIBUTION ON RUSSIAN MARKET OF TURKEY MEAT

#### 11. ANALYSIS OF RUSSIAN IMPORT OF TURKEY MEAT

Diagram 14. Structure of Russian import of meat by types in physical terms in 2011, %

Schedule 28. Dynamics of volume of Russian import of living turkey in 2007-2011, tons

Schedule 29. Dynamics of volume of Russian import of turkey meat in 2007- 2011, the dollars

Schedule 30. Dynamics of volume of Russian import of turkey meat in 2007-2011, tons

Schedule 31. Dynamics of volume of Russian import of turkey carcasses in 2007- 2011, ths dollars

Schedule 32. Dynamics of volume of Russian import of turkey carcasses in 2007- 2011, tons

Diagram 15. Structure of Russian import of turkey carcasses in cost terms by the countries of origin in 2011, %

Schedule 33. Dynamics of volume of Russian import of parts of turkey carcasses in 2007-2011, the dollars

Schedule 34. Dynamics of volume of Russian import of parts turkey carcasses in 2007-2011, tons

Diagram 16. Structure of Russian import of parts of turkey carcasses in cost terms by the countries of origin in 2011, %

Diagram 17. Structure of Russian import of parts of turkey carcasses in physical terms by the countries of origin in 2007 - 2011, %

Diagram 18. Change of structure of Russian import of parts of turkey carcasses in physical terms by the countries of origin in 2007 - 2011, %

Diagram 19. Structure of import of turkey meat in cost terms by the types of products in 2011, %

Diagram 20. Structure of import of turkey meat in cost terms by the types of products in 2011, %

#### 12. PRICES FOR TURKEY MEAT IN RUSSIA

Schedule 35. Dynamics of average prices of supplying countries for living turkeys in 2007 – 2011, dollar/poultry unit

Schedule 36. Dynamics of average prices of supplying countries for turkey meat in 2007 – 2011, dollar/ton

Schedule 37. Dynamics of average prices of supplying countries for frozen turkey carcasses in 2007 - 2011, dollar/ton

Schedule 38. Dynamics of average prices of supplying countries for frozen parts of turkey carcasses in 2007 - 2011, dollar/ton

Table 5. Prices for turkey meat and main products made of it by the districts of Russia in 2012, rub/kg

Schedule 39. Prices for cooled turkey carcasses and parts of turkey carcasses in federal districts in 2012, rub/ kg

#### 13. CONSUMERS' PREFERENCES ON THE MARKET OF MEAT

Diagram 21. Shares of meat and fish products in optimal biological rate of consumption of meat and fish per head in Russia in 2011, %

Diagram 22. Structure of actual consumption of meat and meat products per head in Russia in 2011, %

#### 14. PROFILES OF THE LARGEST PRODUCERS

- Table 6. Production volumes of "Evrodon"
- Table 7. Balance sheet of "Evrodon"
- Table 8. Cash-flow statement of «Evrodon»
- Table 9. Dynamics of financial activity of «Evrodon»
- Table 10. Production volumes of "Krasnobor"
- Table 11. Balance sheet of «Krasnobor»
- Table 12. Cash-flow statement of «Krasnobor»
- Table 13. Dynamics of financial activity of «Krasnobor»
- Table 14. Balance sheet of «Sibirskaya gubernia» agroindustrial complex
- Table 16. Dynamics of activity of «Sibirskaya gubernia» agroindustrial complex
- Table 17. Balance sheet of «Bashkiria poultry breeding complex named after M. Gafuri»
- Table 18. Cash-flow statement of «Bashkiria poultry breeding complex named after M. Gafuri»
- Table 19. Dynamics of financial activity of «Bashkiria poultry breeding complex named after M. Gafuri»
- Table 20. Production volumes of "Egorievsk poultry plant"
- Table 21. Balance sheet of "Egorievsk poultry plant"

Table 22. Cash-flow statement of "Egorievsk poultry plant"

Table 23. Dynamics of financial activity of "Egorievsk poultry plant"

#### 15. FORECAST OF MARKET DEVELOPMENT FOR 2012-2015

Schedule 40. Dynamics of Russian production of turkey meat in 2007-2011\* and forecast for 2012-2015, ths. tons

Schedule 41. Dynamics of share of import on Russian market in 2007-2011\* and forecast for 2012-2015, %

#### ABOUT INTESCO RESEARCH GROUP

# ABOUT NTESCO RESEARCH GROUP

**INTESCO RESEARCH GROUP** is the analytical agency, specializing in development of high-quality business plans, feasibility studies and marketing researches on federal and regional levels. We provide our clients with up-to-date and accurate information, professional recommendations for conducting business.

All works of INTESCO RESEARCH GROUP are based on the proven investigation methods. When conducting marketing researches and developing the business plans the agency applies the worldwide accepted methods of investments efficiency evaluation and they are based on the Russian and international quality standards.

Analysts of INTESCO RESEARCH GROUP are the graduates of the leading Moscow institutions of higher education (Moscow State University, Moscow Institute of Physics and Technology, Russian academy of economics named after Plekhanov, Higher School of Economics, State University of Economics and Finance) and have deep knowledge in marketing, methods of marketing research arrangement, investment projects efficiency evaluation, preparing the analytical reports and business-forecasting.

Professional approach and service, high-quality specialists, deep knowledge of various markets, broad design experience and constant improvement allow the **INTESCO RESEARCH GROUP** to provide the high-quality service to all the clients.

Information from our reports is published in the largest Russian newspapers and magazines: "Vedomosti", "Kommersant-Dengi", "Rossiyskaya gazeta", "Forbes", "Russian Food Market", "FoodService", "MAXIM", "Partner: myasopererabotka", "Moe delo" Magazin", "Odnako", "Khlebopekarnoe proizvodstvo", "Producty i Pribyl", "Konditerskaya sfera/khlebopechenie", "Tsenovik", "RBK daily", "Unipack.Ru", etc.

#### **OUR CLIENTS:**











































































и многие другие

# PURPOSE OF OUR COMPANY IS TO ENSURE THE SUCCESSFUL IMPLEMENTATION OF BUSINESS PROJECTS OF OUR CLIENTS

E-mail: info@i-plan.ru

Web-site: www.i-plan.ru

Tel.: +7 (495) 645-97-22